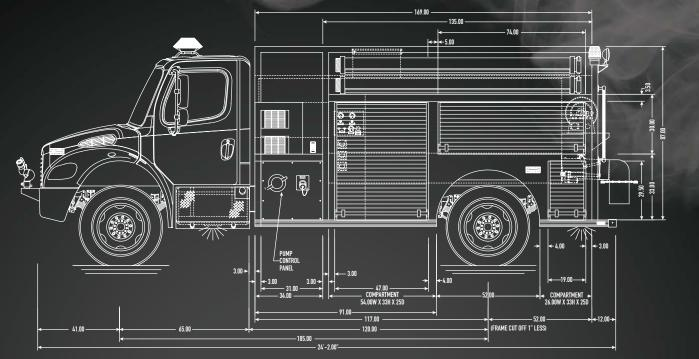
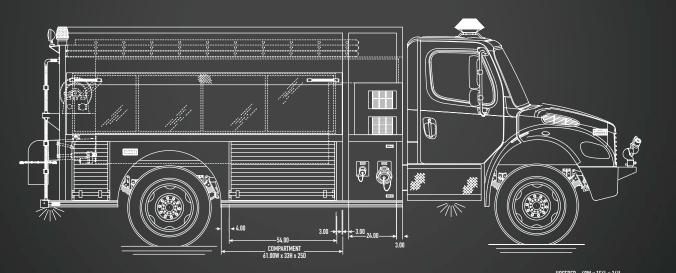
# MAVERICK SPECS

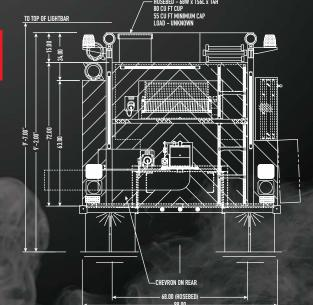




# BEST-IN-CLASS PERFORMANCE

- Great for areas without hydrants
- Pump-and-roll capabilities
- Great for drafting
- Carries extra water
- Excellent automatic priming

FOUR WHEEL DRIVE CHASSIS AVAILABLE



Rrosenbauer **DISCOVER INNOVATION. EXPERIENCE TECHNOLOGY.** 

ROSENBAUERAMERICA.COM INFO@ROSENBAUERAMERICA.COM

Rosenbauer South Dakota, LLC 100 Third Street; Lyons, SD 57041 605.543.5591

651,462,1000





🖪 ROSENBAUER GROUP 🛛 🔰 @ROSYFIRE 🛛 🕒 ROSENBAUERFIRE

Rosenbauer Minnesota, LLC 5181 260th Street; Wyoming, MN 55092 **Rosenbauer Motors, LLC** 5190 260th Street; Wyoming, MN 55092 651.462.1000 Rosenbauer Aerials, LLC 870 S Broad Street; Fremont, NE 68025 402.721.7622

SOUTH DAKOTA, LLC. #011714-RSD | MINNESOTA, LLC. #011714-RMN

# MAUERICK

RURAL/URBAN PUMPER TANKER

WWW.ROSENBAUERAMERICA.COM







### SWIVEL STYLE DUMP VALVE **EXTENSION**

With a 180-degree swivel off the rear, it provides flexibility when off-loading water. The extension meets NFPA requirements.



## GALVANIZED SUBFRAME

The Maverick's galvanized subframe resists corrosion, is durable enough for off-road use, and has a long life.

The cut-out provision prevents

pump damage. It's great for

pump-and-roll operations on

large grass fires.



# MAVERICK

# RURAL/URBAN PUMPER TANKER

- Short Wheel Base Chassis 186" Axle To Axle
- 1250 GPM PTO Driven Pump
- Rosenbauer NH Pump with Pump-and-Roll
- Aluminum Body with Galvanized Subframe
- Automatic Primer, Rosenbauer Exclusive
- Swivel Style Dump Valve Extension
- Large Tank Sizes Up to 2000 Gallons Available
- Rosenbauer High Pressure Foam System
- Other Pumps Available

# LOW CROSSLAYS WITH REMOVABLE TRAYS

The crosslays are easy to deploy, and the trays are easy to remove for ground level reloading. Personnel do not need to climb on top of the truck, which reduces injuries.

HIGH GROUND CLEARANCE (PUMP DOES NOT HANG

**BELOW RAILS**)

The pump's high ground clearance

getting hung-up in uneven terrain.

prevents damage from road

conditions and keeps it from



### 2000 LARGE TANK SIZES - UP TO 2000 GALLONS AVAILABLE

ENGAGE/DISENGAGE PUMP ON THE GO WITH SAFETY CUT-OUT

The Maverick's tank is large enough for initial attack until other supply units arrive. Made of corrosion-free polypropylene, the tank can also support other apparatus with water.





### AUTOMATIC PRIMER, **ROSENBAUER** -EXCLUSIVE

The hands-free automatic primer allows the operator to assist with other tasks, and it can run for extended periods without causing damage or draining the battery. This unit automatically re-primes if the prime is lost.







The Maverick has good ISO points and enough capacity for many structure fires.

## PUMP-AND-ROLL/NH SERIES PUMP

The pump-and-roll is perfect for grass and brush fires and expands the use of the truck. With up to 100 GPM at 100 PSI t 0-10 mph in forward or reverse, the NH series is the best pump-and-roll pump in its class.

## C SHORT WHEEL BASE CHASSIS

The Maverick chassis is 186" axle-to-axle with excellent maneuverability.

# PTO DRIVEN PUMP

This lightweight, easy to engage pump has no gear clashing and is compact and easy to service. The maintenance-free mechanical seal also reduces service cost. In less than 1 hour, the pump can be completely removed from the truck



SCR.R.



### **COMPARTMENTATION -**1/8" ALUMINUM BODY

With 104 cubic feet of storage space, the Maverick can carry all required equipment and none of the space is used by pump controls. The long-life, lightweight aluminum body is resistant to corrosion.